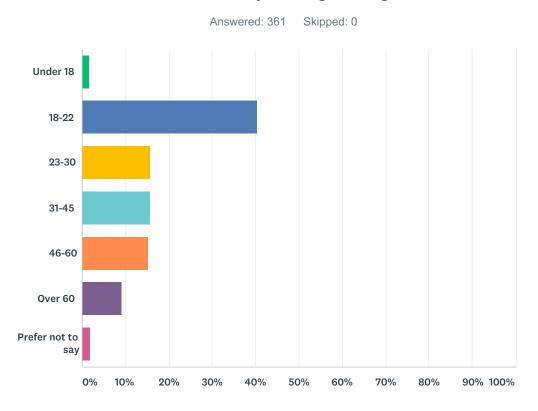
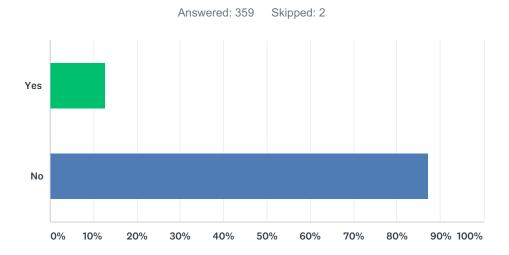
Q1 What is your age range?



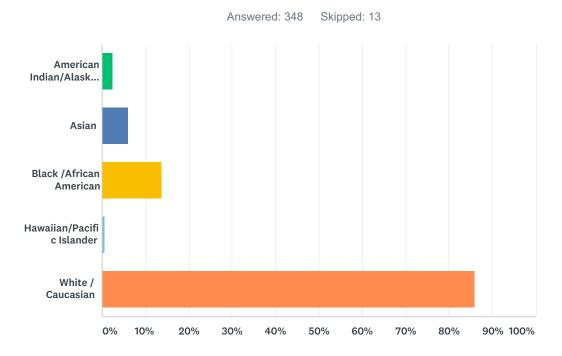
ANSWER CHOICES	RESPONSES	
Under 18	1.66%	6
18-22	40.44%	146
23-30	15.79%	57
31-45	15.79%	57
46-60	15.24%	55
Over 60	9.14%	33
Prefer not to say	1.94%	7
TOTAL		361

Q2 Are you Hispanic/Latino



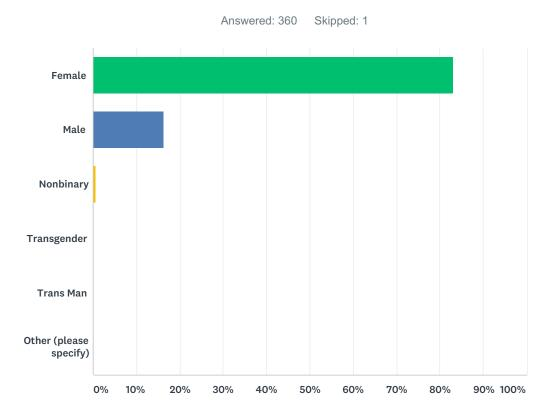
ANSWER CHOICES	RESPONSES	
Yes	12.81%	46
No	87.19%	313
TOTAL		359

Q3 What is your ethnicity? (Please select all that apply.)



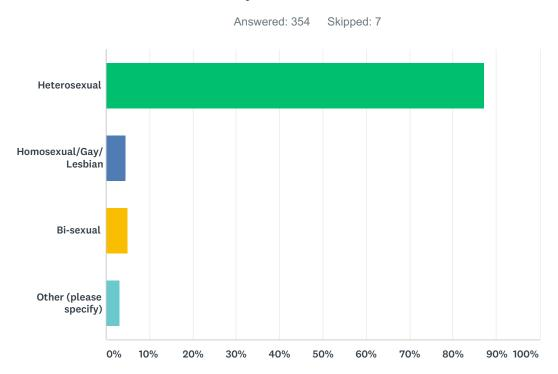
ANSWER CHOICES	RESPONSES	
American Indian/Alaskan Native	2.59%	9
Asian	6.03%	21
Black /African American	13.79%	48
Hawaiian/Pacific Islander	0.57%	2
White / Caucasian	85.92%	299
Total Respondents: 348		

Q4 What is your gender?



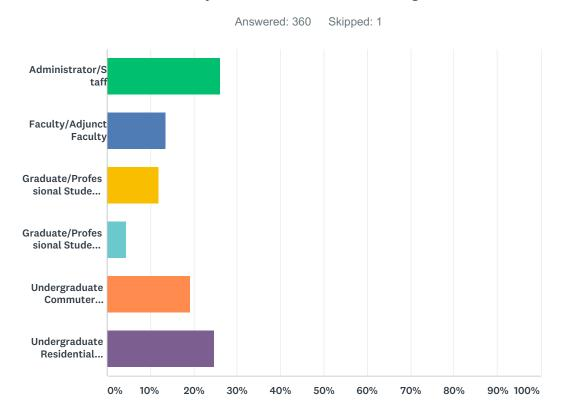
ANSWER CHOICES	RESPONSES	
Female	83.06%	299
Male	16.39%	59
Nonbinary	0.56%	2
Transgender	0.00%	0
Trans Man	0.00%	0
Other (please specify)	0.00%	0
TOTAL		360

Q5 What is your Sexual Orientation



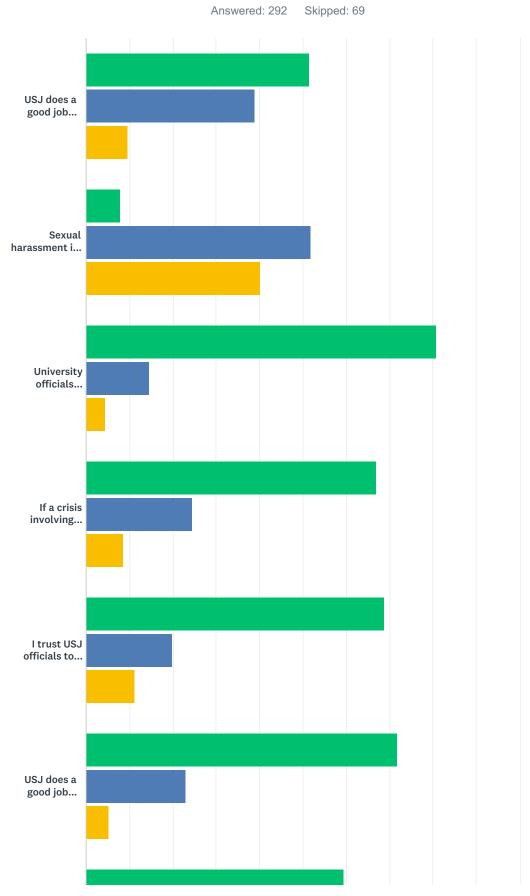
ANSWER CHOICES	RESPONSES	
Heterosexual	87.29%	309
Homosexual/Gay/Lesbian	4.52%	16
Bi-sexual	5.08%	18
Other (please specify)	3.11%	11
TOTAL		354

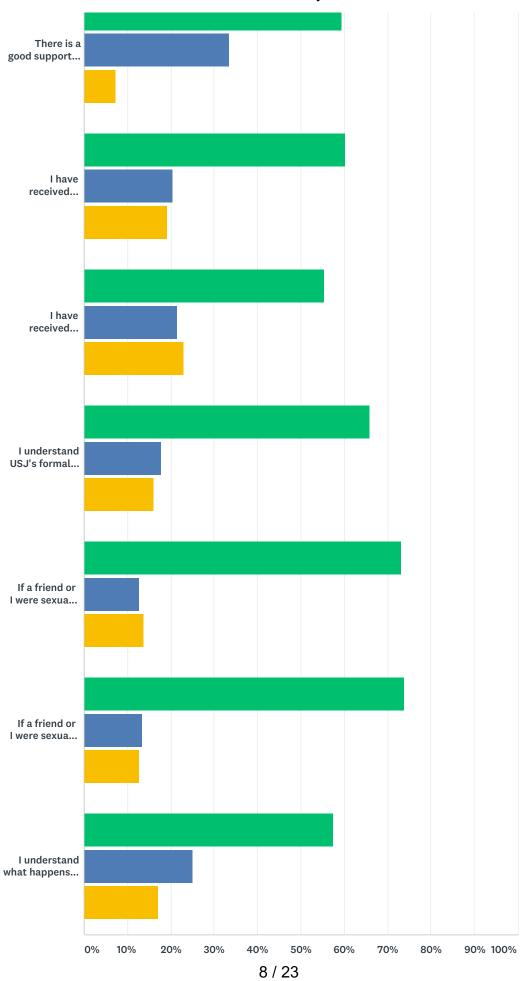
Q6 What is your role at USJ/Gengras/SYC?



ANSWER CHOICES	RESPONSES	
Administrator/Staff	26.11% 94)4
Faculty/Adjunct Faculty	13.61% 49	.9
Graduate/Professional Student - On Campus or School of Pharmacy	11.94% 43	-3
Graduate/Professional Student - Off Campus or Exclusively Online	4.44% 10	6
Undergraduate Commuter Student	19.17% 69	9
Undergraduate Residential Student	24.72% 8	9
TOTAL	360	0

Q7 Please indicate your level of agreement with the following statements:

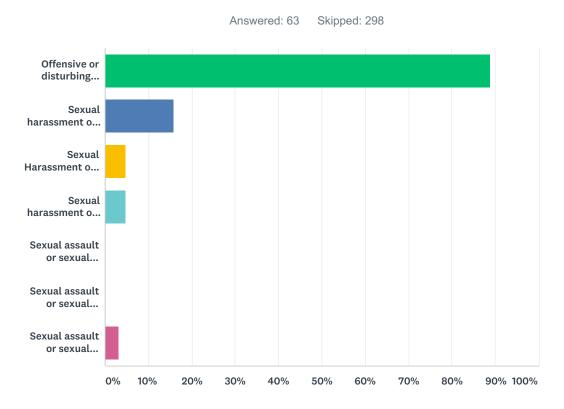




Agree Do Not k	(now/No Opinion	Disagree
----------------	-----------------	----------

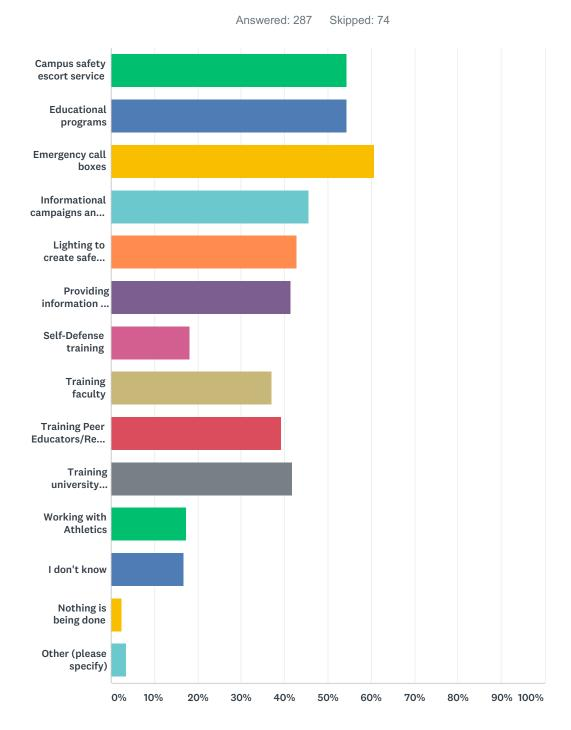
	AGREE	DO NOT KNOW/NO OPINION	DISAGREE	TOTAL
USJ does a good job educating its students about sexual misconduct and sexual violence	51.55% 150	38.83% 113	9.62% 28	291
Sexual harassment is a problem at USJ	7.90% 23	51.89% 151	40.21% 117	291
University officials (e.g., administrators, public safety officers) provide a safe campus environment	80.82% 236	14.73% 43	4.45% 13	292
If a crisis involving sexual violence happened on campus, I believe USJ administrators would respond quickly and appropriately	67.01% 195	24.40% 71	8.59% 25	291
I trust USJ officials to handle incidents in a fair and responsible manner	68.84% 201	19.86% 58	11.30% 33	292
USJ does a good job protecting the safety of students	71.82% 209	23.02% 67	5.15% 15	291
There is a good support system on campus for students going through difficult times.	59.31% 172	33.45% 97	7.24% 21	290
I have received sufficient training at USJ in policies and procedures relating to sexual misconduct/sexual violence	60.27% 176	20.55% 60	19.18% 56	292
I have received sufficient training at USJ regarding prevention of sexual misconduct/sexual violence, including bystander intervention	55.48% 162	21.58% 63	22.95% 67	292
I understand USJ's formal procedures to address complaints of sexual misconduct/sexual violence	65.98% 192	17.87% 52	16.15% 47	291
If a friend or I were sexually assaulted, I know where to go to get confidential help on campus	73.26% 211	12.85% 37	13.89% 40	288
If a friend or I were sexually assaulted, I know where to go to make a report on campus	73.88% 215	13.40% 39	12.71% 37	291
I understand what happens when a student reports a claim of sexual misconduct/sexual violence at USJ	57.59% 167	25.17% 73	17.24% 50	290

Q8 At the University, I have personally experienced:



ANSWER CHOICES	RESPONSE	S
Offensive or disturbing comments, jokes, or behaviors based on sexual content	88.89%	56
Sexual harassment or sexual misconduct by a USJ student	15.87%	10
Sexual Harassment or Sexual misconduct by a USJ employee (faculty/staff)	4.76%	3
Sexual harassment or sexual misconduct by someone other than a USJ student, faculty or staff	4.76%	3
Sexual assault or sexual violence by another USJ student	0.00%	0
Sexual assault or sexual violence by a USJ employee (faculty/staff)	0.00%	0
Sexual assault or sexual violence by someone other than a USJ student, faculty or staff	3.17%	2
Total Respondents: 63		

Q9 What do you believe USJ is doing to prevent sexual misconduct/sexual assault on campus? (check all that apply)

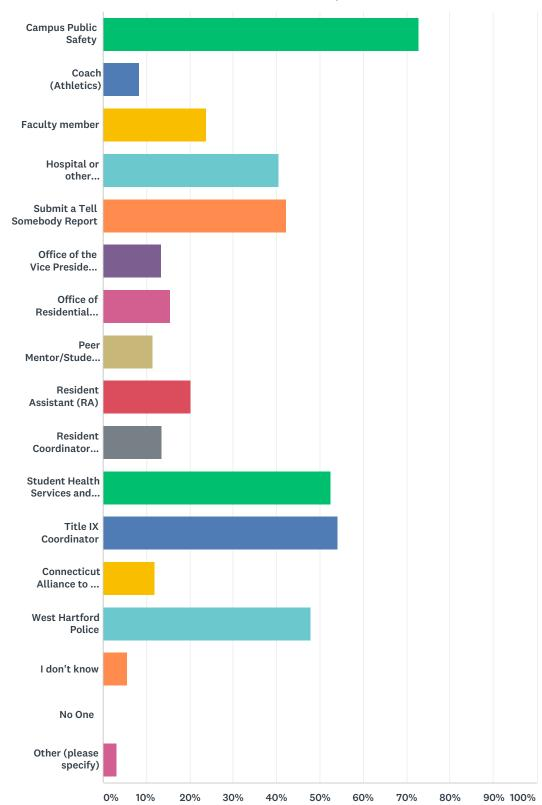


ANSWER CHOICES	RESPONSES	
Campus safety escort service	54.36%	156
Educational programs	54.36%	156
Emergency call boxes	60.63%	174
Informational campaigns and messaging	45.64%	131

Lighting to create safe walkways	42.86%	123
Providing information to incoming students	41.46%	119
Self-Defense training	18.12%	52
Training faculty	36.93%	106
Training Peer Educators/Resident Assistants (RAs)	39.37%	113
Training university staff	41.81%	120
Working with Athletics	17.42%	50
I don't know	16.72%	48
Nothing is being done	2.44%	7
Other (please specify)	3.48%	10
Total Respondents: 287		

Q10 If a student reported to you that they had been sexually assualted or experienced sexual misconduct, who would you refer them to? (check all that apply)

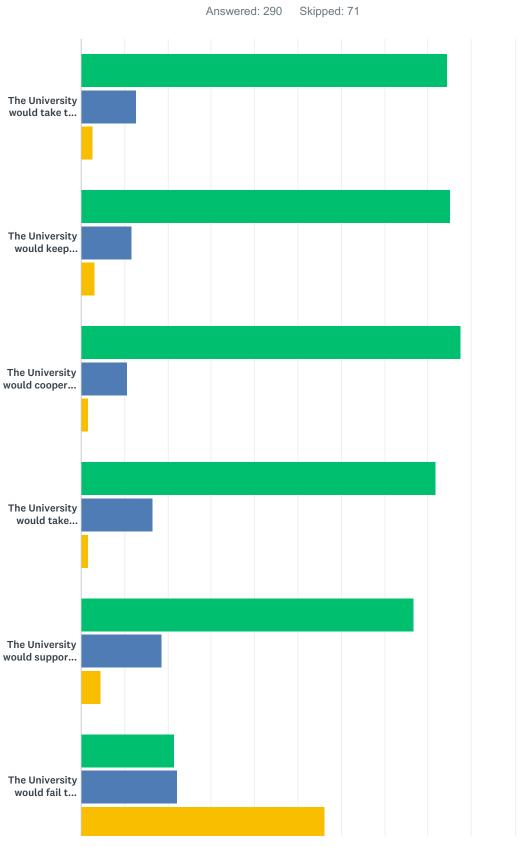
Answered: 286 Skipped: 75

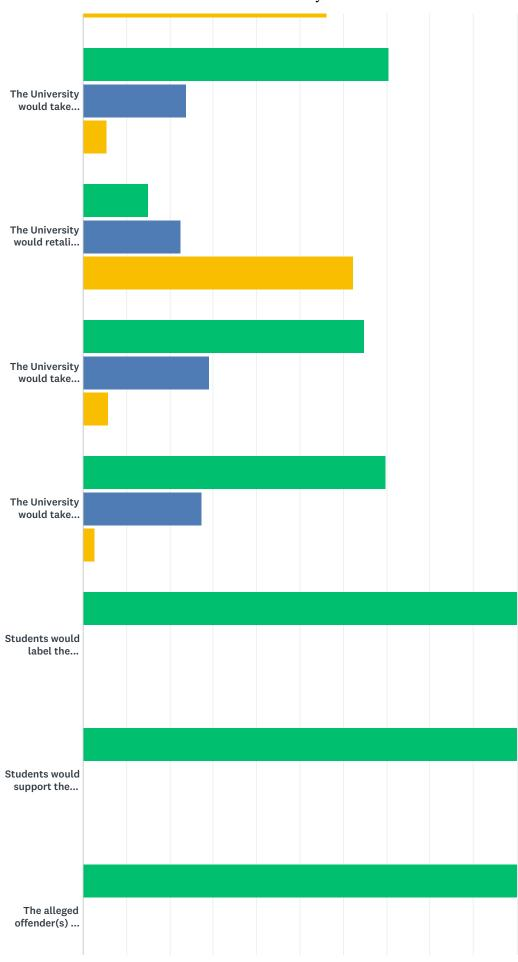


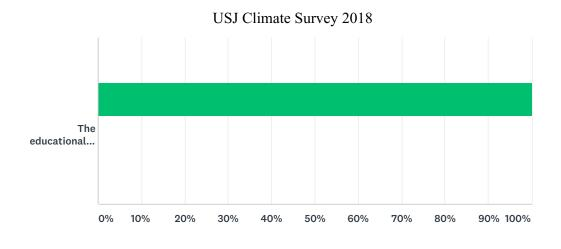
ANSWER CHOICES	RESPONSES	
Campus Public Safety	72.73% 20	80
Coach (Athletics)	8.39%	24
Faculty member	23.78%	68

Hospital or other off-campus medical provider	40.56%	116
Submit a Tell Somebody Report	42.31%	121
Office of the Vice President of Student Affairs/Dean of Students	13.29%	38
Office of Residential Life	15.38%	44
Peer Mentor/Student leader	11.54%	33
Resident Assistant (RA)	20.28%	58
Resident Coordinator (RC)	13.64%	39
Student Health Services and/or Counseling & Wellness Center (Little Red House)	52.45%	150
Title IX Coordinator	54.20%	155
Connecticut Alliance to End Sexual Violence/YWCA	11.89%	34
West Hartford Police	47.90%	137
I don't know	5.59%	16
No One	0.00%	0
Other (please specify)	3.15%	9
Total Respondents: 286		

Q11 If someone were to report a sexual misconduct/sexual assault to a campus authority, to what extent do you believe each of the following statements to be true:





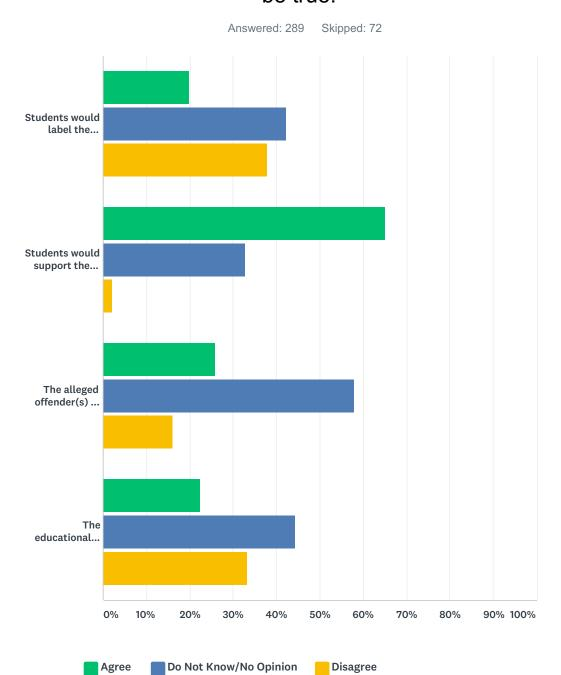


Do Not Know/No Opinion Disagree

Agree

	AGREE	DO NOT KNOW/NO OPINION	DISAGREE	TOTAL
The University would take the report seriously	84.43% 244	12.80% 37	2.77% 8	289
The University would keep knowledge of the report limited to those who need to know in order for the University to respond properly	85.17% 247	11.72% 34	3.10% 9	290
The University would cooperate with police investigators	87.59% 254	10.69% 31	1.72% 5	290
The University would take steps to protect the safety of the person making the report	81.72% 237	16.55% 48	1.72% 5	290
The University would support the person making the report	76.82% 222	18.69% 54	4.50% 13	289
The University would fail to protect the privacy of the involved parties	21.53% 62	22.22% 64	56.25% 162	288
The University would take corrective action to address factors that may have led to the sexual assault	70.59% 204	23.88% 69	5.54% 16	289
The University would retaliate against the person making the report.	14.98% 43	22.65% 65	62.37% 179	287
The University would take corrective action against the offender.	64.93% 187	29.17% 84	5.90% 17	288
The University would take steps to protect the person(s) making the report from retaliation	69.90% 202	27.34% 79	2.77% 8	289
Students would label the person making the report a troublemaker.	100.00% 1	0.00%	0.00%	1
Students would support the person making the report	100.00% 1	0.00%	0.00%	1
The alleged offender(s) or their associates would retaliate against the person making the report	100.00% 1	0.00%	0.00%	1
The educational achievement/career of the person making the report would suffer.	100.00% 1	0.00%	0.00%	1

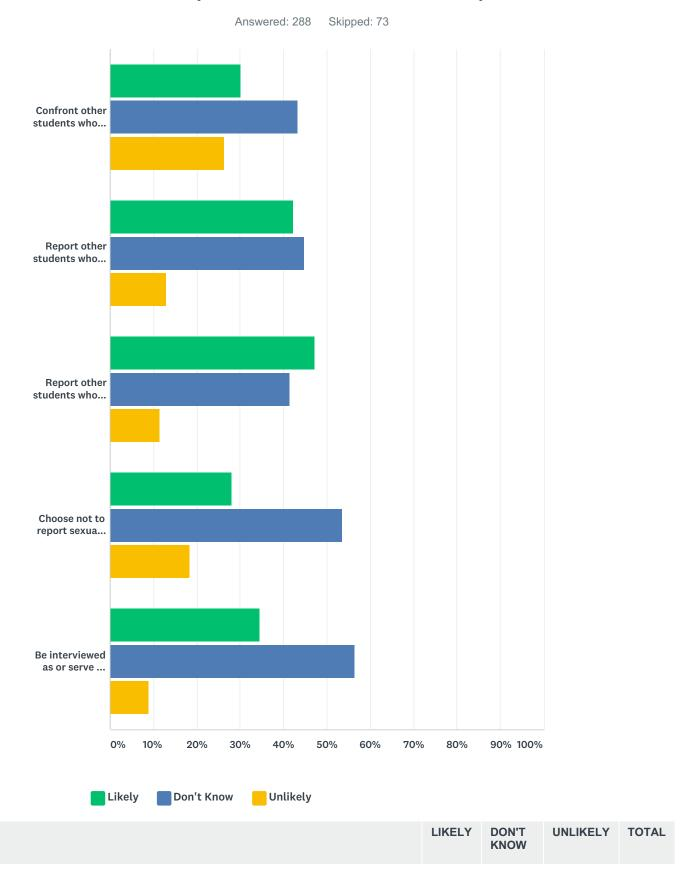
Q12 If students were to learn of a report of sexual misconduct/sexual assault, to what extent do you believe each of the following statements to be true:



	AGREE	DO NOT KNOW/NO OPINION	DISAGREE	TOTAL
Students would label the person making the report a troublemaker.	19.79% 57	42.36% 122	37.85% 109	288
Students would support the person making the report	65.16% 187	32.75% 94	2.09% 6	287
The alleged offender(s) or their associates would retaliate against the person making the report	25.96% 74	57.89% 165	16.14% 46	285

The educational achievement/career of the person making the report would	22.38%	44.41%	33.22%	
suffer.	64	127	95	286

Q13 Based on behavior you have observed, how likely are students to:



Confront other students who make inappropriate or negative sexual comments and	30.21%	43.40%	26.39%	200
gestures?	87	125	76	288
Report other students who continue to engage in sexual harassing or unwanted sexual	42.31%	44.76%	12.94%	
behaviors after having been previously confronted?	121	128	37	286
Report other students who use force or pressure to engage in sexual contact?	47.22%	41.32%	11.46%	
	136	119	33	288
Choose not to report sexual assault out of concern they or others will be punished for	28.13%	53.47%	18.40%	
infractions, such as underage drinking?	81	154	53	288
Be interviewed as or serve as a witness in a sexual assault case if they knew the relevant	34.49%	56.45%	9.06%	
information?	99	162	26	287

Q14 Comments: Please share any additional information you would like to provide about sexual misconduct / sexual assault at USJ. Any information provided is anonymous and will be reported grouped with other comments. Please do not include the names of specific individuals; if individual names are reported, they will be removed prior to the data being reported. Disclosing an incident here does not constitute reporting an incident to USJ; if there is a matter that you believe should be reported, please submit a report using one of the methods listed at the end of this survey.

Answered: 37 Skipped: 324